

Griffco Valve Inc. 6010 N. Bailey Ave., Ste 1B Amherst, NY 14226 USA Phone: +1 716 835-0891 Fax: +1 716 835-0893 sales@griffcovalve.com www.griffcovalve.com



Griffco's new molded Noryl top extends the temperature and pressure rating of the standard valves. New valve designs continue to enhance the performance of chemical feed systems by applying a continuous back pressure to the chemical feed pump, while also acting as an anti-siphon valve. New construction ensures increased reliability in the rigorous service of municipal and industrial applications. Wetted materials include: PVC, CPVC, PP, PVDF, PTFE, 316 SS, A 20 and Hast. C. Available sizes: 1/4", 3/8",& 1/2".

TYPICAL INSTALLATION

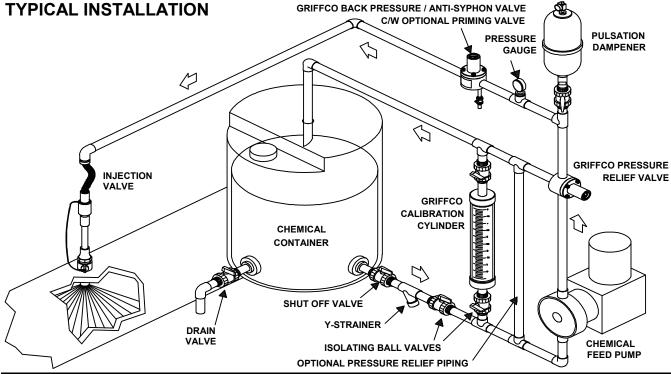
M-SERIES BACK PRESSURE VALVES

Features:

- Molded Noryl Top
- High Reliability / Low Cost
- Compact Size for OEM Applications
- Adjustable Pressure Settings
- Optional 350 PSI Rated Valve
- Anti-Siphon Function
- Robust, Machined Body Construction
- Vulcanised PTFE/EPDM Diaphragm
- Wide Range of Materials

Operation:

Griffco diaphragm back pressure valves apply positive discharge pressure to a metering pump system to prevent siphoning and eliminate varying dosage rates caused by fluctuating downstream pressure. The diaphragm is held against the valve seat by an internal spring. When the preset pressure is exceeded, the diaphragm is forced up and chemical flows through the valve to the injection point. The valves are preset for 50 psi, however they are field adjustable from 10 - 150 psi via the adjustment screw. Installation should be as close to the injection point as possible to prevent chemical line drainage, and it is most important that all chemical system equipment such as pulsation dampeners and pressure gauges are between the pump and back pressure valve.

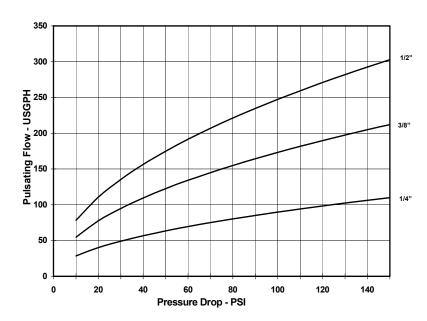


CALL 1 - 800 - GRIFFCO

Technical Data:

Sizes: Model BPM Connections: Pressure Adjustment Flow Rates @ 150 psi			1/4", 3/8", 1/2" NPT, Socket, Union, Flanged Standard: 10 - 150 psi, Optional: 0 - 50 psi, 10 - 250 psi, 50 - 350 psi						
							Shipping Weight: Ibs		
							Size	Pulsating	Continuous
			1/4"	100 USgph	5 USgpm	1.0	2.5	3.0	
3/8"	200 USgph	10 USgpm	1.0	2.5	3.0				
1/2"	300 USgph	15 USgpm	1.0	3.0	3.5				
Max Temperature: (°F)		PVC: 140°; CPVC & PP: 195°; PTFE & PVDF & Metal: 300°, (Peak 390°)							
Max Operating Pressure @ 70°F: (psi)			Plastic/Noryl: 375 psi, Metal /Metal: 2000 psi						
Materials of Co	nstruction:								
Diaphragm			PTFE / EPDM, Optional: Viton, Hypalon, Nitrile, PTFE / Viton						
Valve Top			Standard: Noryl, Optional: 316 SS L						
Valve Body			PVC, CPVC, PP, PTFE, PVDF, 316 SS L, A 20, Hast. C, Others on Request						

Performance Curves:



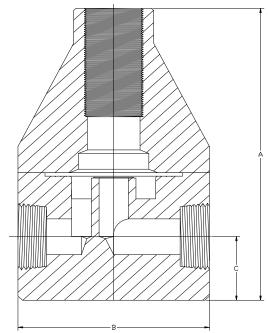
Product Codes For Ordering:

BPM	1] [] 2	□ 3	□ 4
1 = Size)	2 = Mat	erial	3 = Spring Opt
025 - 1/4 038 - 3/8 050 - 1/2	,	P - PVC CP - CPV PP - Poly T - PTFE	-	Blank - 10-150 psi 1 - 0 - 50 psi 2 - 10 - 250 psi
		K - PVDF H - Halar S - 316 S A - Alloy 2 C - Haste	20	For 50 - 350 psi spring use option code "MSS"

ring Opt 4 = Options

Blank - NPT & PTFE/EPDM V - Viton Diaphragm TV - PTFE/Viton Diaph. S - Socket Connection F - Flange Connection U - Union Connection OSS - 316 SS L Top MSS - 50-350 psi 316SSL Top AR - Priming Valve 90 - 90° Configuration

Dimensions:



DIMENSIONS: BPM - Series							
All Mater	ials ((Orifice size = 0.312)					
Size	A (in.)	B (in.)	C (in.)				
1/4"	3.550	2.350	0.750				
3/8"	3.550	2.350	0.750				
1/2" 4.250		2.350	1.080				

Note: Option MSS is only for use on 316SS, A20, & Hast C Valves.